Rational for indications in unicompartmental OA Osteotomy *vs* UKA

M Bonnin MD, PhD
Centre Orthopédique Santy Lyon France

		Osteotomy	UKA
1- Alignment	Well-aligned		/
	Constitutional	✓	
	Reductibility		/
2- Patello-Femoral Joint			/
3- Contro-lateral compartment		✓	1
4- ACL			1
5- Bone Quality		✓	1
6- Age < 65		✓	
7- Spine correct			

'Ideal patient'

Male - active - born in 1954







		Osteotomy	UKA
1- Alignment	Well-aligned		X
	Constitutional	✓	
	Reductibility		X
2- Patello-Femoral Joint			√
3- Contro-lateral compartment		✓	1
4- ACL			1
5- Bone Quality		✓	1
6- Age < 65		✓	
7- Spine correct		✓	





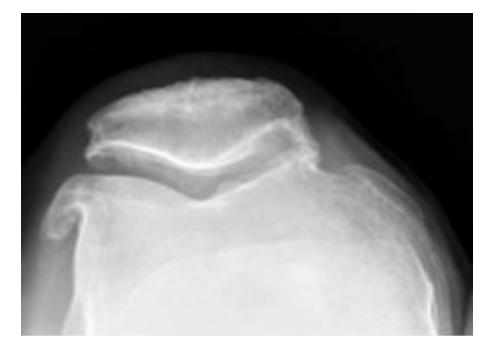


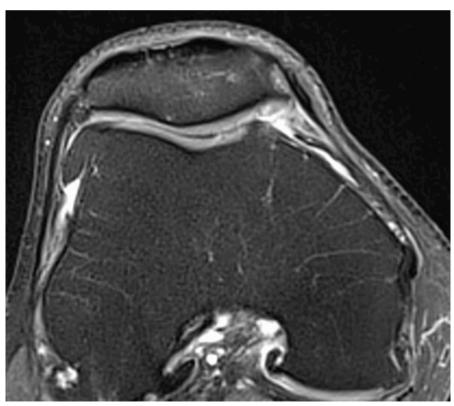
'severe lateral'

Male – Mountain climbing +++
Disabled in daily life- born in 1943 (72)











		Osteotomy	UKA
1- Alignment	Well-aligned	X	1
	Constitutional		
	Reductibility		1
2- Patello-Femoral Joint			√
3- Contro-lateral compartment		✓	1
4- ACL			1
5- Bone Quality		✓	1
6- Age < 65		X	
7- Spine correct		✓	







'post traumatic medial'

Male - active - gun shot 15 y agocycling athelete retired - born in 1966 (49)







		Osteotomy	UKA
1- Alignment	Well-aligned	X	√
	Constitutional		
	Reductibility		1
2- Patello-Femoral Joint			√
3- Contro-lateral compartment		✓	1
4- ACL			1
5- Bone Quality		✓	1
6- Age < 65		✓	
7- Spine correct		X	









Female – giant cell tumor 30 years ago- Disabled in daily life - born in 1940











		Osteotomy	UKA
1- Alignment	Well-aligned		1
	Constitutional	✓	
	Reductibility		1
2- Patello-Femoral Joint			1
3- Contro-lateral compartment		✓	1
4- ACL			1
5- Bone Quality		X	X
6- Age < 65		X	
7- Spine correct		✓	





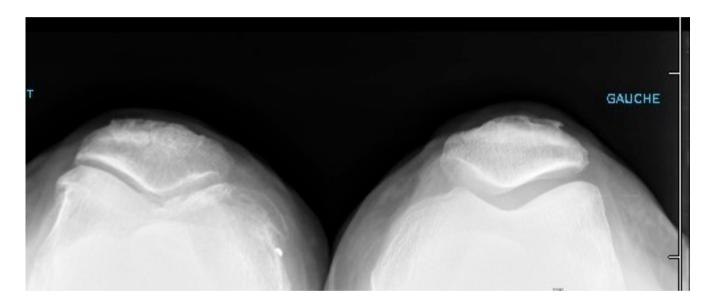


Male - active - medial meniscectomycycling athelete retired - born in 1955





Male - active - medial meniscectomycycling athelete retired - born in 1955





		Osteotomy	UKA
1- Alignment	Well-aligned	X	1
	Constitutional		
	Reductibility		1
2- Patello-Femoral Joint			/
3- Contro-lateral compartment		✓	1
4- ACL			1
5- Bone Quality			
6- Age < 65		✓	
7- Spine correct		✓	

Male - active - medial meniscectomycycling athelete retired - born in 1955





Male - active - ACL graft - Anterior laxity born in 1951- operated in 2015 (64y)







		Osteotomy	UKA
1- Alignment	Well-aligned	X	1
	Constitutional		
	Reductibility		1
2- Patello-Femoral Joint			1
3- Contro-lateral compartment		✓	
4- ACL			X
5- Bone Quality		✓	
6- Age < 65		✓	
7- Spine correct		✓	



